# **Special Occasion Fire Permit Application Form**

After completing the application form a site review shall be conducted by fire prevention before the issuance of the Special Fire Permit.



Cost: \$139.00

Section 1: Applicant Details

**NOTE:** If the property is not owned by the applicant a letter of consent shall be obtained from the owner and submitted by the applicant prior to approval.

1.	Reason for request:
	Property Owner's Name:
3.	Applicant Name:
	Contact Information:
	o Phone:
	o Email:
5.	Position:
	Business/Organization Name:
7.	Address:
	o Street:
	o Postal Code:
8.	Alternate Person:
	Contact Information:
	o Phone:
	o Email:
Section	on 2: Fire Permit Details
1.	Permit Type: Recreational $\square$ Non-Recreational $\square$ Special Occasion $\square$
2.	Date(s) Permit is required:

3. Location of Fire Activity:		
o Address:		
4. Include: An appendix that shows a Google Map aerial photograph	of the pro	perty
marking where the fire will be located, safety barriers, water supply	and dista	ances
5. Duration of Permit (Start and End Times):		
Style/type of fire containment device:		
<ul> <li>Include pictures of the actual device as appendix B.</li> </ul>		
7. Materials to be used: dry hardwood, i.e. maple, birch.		
<ul> <li>Poplar and soft woods are not acceptable. Check box to</li> </ul>	confirm	
Section 3: Checklist for Compliance		
·		
Item	Yes No	N/A
1. Firefighting equipment (i.e., extinguishers, water supply) is available		
on-site.		
2. Area is clear of combustible materials within a 6-meter radius.		
3. Fire safety barriers are installed (if required).		
4. Area is inspected post-activity to ensure no residual fire hazards.		
Section 4: Acknowledgement		
By signing below, I confirm that I have completed the checklist and unders	stand the	
terms and conditions associated with this Special Fire Permit application.		
• Signature: • Fire Prevention Author	rization:	
organication variation Author	1120tiO11.	
Date: •		

Submit application to the Captain of Fire Prevention via email to <a href="mailto:fireinfo@northbay.ca">fireinfo@northbay.ca</a>

# Recreational Open Fires

No inspection required...

### **Open Air Burning Device Required**

- Maximum footprint 24 inches X 24 inches
- Maximum volume 9 ft3

### Where can I have one?

Settlement Area or Rural Area if the device is...

- at least 20 feet from each property lines.
- at least 6.5 feet from each combustible structure or object,
  - o building, fence, trees, etc
- on a non-combustible surface
  - o if on wooden or composite deck it must sit on
    - a course of brick and.
    - a metal sheet that extends 2 inches from the base
- not on a balcony or rooftop, and
- not on a deck situated above the first story

### Fire Safety Rules

### YES

- Burning with valid permit only
- Burning between 7:30 pm and 1:00 am
- Have method to extinguish fire (water, etc)
- Burning by competent adult only & always attended
- Report out of control fires immediately
- Be respectful of neighbors
- Burn only clean dried wood or charcoal
- If wind is less than 15 kilometers per hour

#### NO

- No burning during rain or fog
- No burning of grass, plastics, painted materials
- No burning if you do not have signed permission from building/property owner
- No burning during a fire ban



North Bay Fire & Emergency Services 705-474-8400 www.cityofnorthbay.ca/fire

Working Smoke and CO Alarms save Lives Replace expired / malfunctioning alarms. Replace batteries annually.

**Devices** 





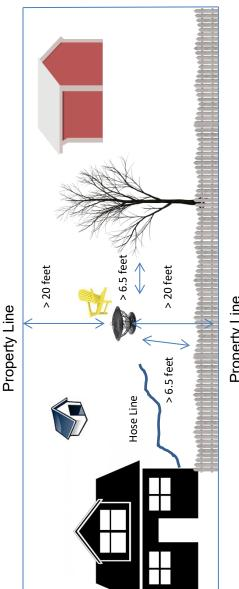


Fire Bowl

Caged Appliance

Chiminea

Location on Property (distances on front – keep combustible structures / objects away from pit)



Property Line

If on a combustible deck (first story only) the device must sit on a course of brick with a metal plate base that extends 2 inches beyond device diameter.

# Non-Recreational Open Fires

Inspection Required

 If it's your first permit, or you are new owners of the property or when you change location of your fire pit.

## **Ground Protection Required**

- Burn pile 6.5 ft X 6.5 ft with maximum height of 6.5 ft.
- Noncombustible border (stone, steel, etc)
- Noncombustible base (stone, sand, etc)

### Where can I have one?

Rural Area Only

- at least 65 feet from each property line,
- at least 65 feet from each building or structure
- at least 20 feet from each combustible structure or object
  - o building, fence, trees, etc

### Rules

#### YES

- Burning with valid permit only
- Burning between 7:30 pm and 1:00 am
- Have method to extinguish fire (water, etc)
- Burning by competent adult only & always attended
- Report out of control fires immediately
- Be respectful of neighbors
- Burn only clean dried wood or charcoal
- If wind is less than 20 kilometers per hour
- Notify Fire Dispatch at 705-472-1221 prior to burning and when fire extinguished

### NO

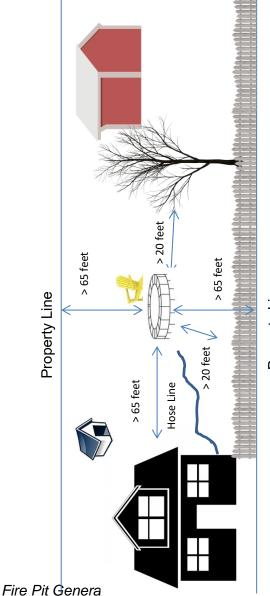
- No burning during rain or fog
- No burning of grass, plastics, painted materials
- No burning if you do not have signed permission from building/property owner
- No burning during a fire ban



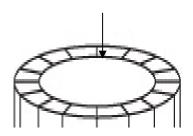
North Bay Fire & Emergency Services 705-474-8400 www.cityofnorthbay.ca/fire

Working Smoke and CO Alarms save Lives Replace expired / malfunctioning alarms. Replace batteries annually. Location on Property (distances on front – keep combustible structures / objects away from pit)

ел .. г < т r е р о г т Р



Non Combustible base inside ring. (Sand, stone, etc)



Property Line